



Assessment Results for Schools



Assessment Support Materials, Schedule & Communications



Data Analyses - Various Topics



Accommodation & Exemption Requests (PAPAE)

2022-23 Provincial Assessment Results



Early Grades Literacy Assessment



Assessment Information for Families



Oral Proficiency Interviews



Assessment Practice



Supervisor Login Credentials



Assessment Administration Live Support



PCAP & PISA Administration



Apply for Coding & Assessment Development Sessions



Agenda



 Provincial Assessment Program: What we did in 2022-23

2022-23 Provincial Assessment Results

Provincial Assessment Hub



Assessments Administered in 2022-23

Grade 4 English Reading Grade 4 Scientific Literacy Grade 5 Mathematics Grade 5 FI Reading

Grade 6 English Reading Grade 6 Scientific Literacy Grade 7 FI Reading Grade 7 PIF Reading Grade 7 Mathematics Grade 8 Scientific Literacy **Under Development**

Early Grades English & FI Reading Early Grades Math

Grade 9 English Reading (ELPA) Grade 10 FI & Post Intensive French Reading

Grade 6 FSL Oral Proficiency Interviews (EFI Only) Grade 10 FSL Oral Proficiency Interviews Grade 12 FSL Oral Proficiency Interviews Early Grades Literacy Assessment

Welcome to EGLA!

EGLA supports literacy teachers in evaluating and tracking the acquisition of the five foundational skills of reading.

EGLA is designed to serve as an everyday formative assessment tool.

EGLA's standardization allows EECD to analyze and report on provincial student results for both English and French reading.











Boucher, Gabrielle (ASD-E)





EGLA

Why

Brunswic

Assessing, Targeting, and Monitoring Student
 Progress with Specific Literacy Skills

- Using Data to Inform Instruction and Reporting
- Providing Timely Literacy Interventions
- Informing Professional Conversations
- Improving Literacy Achievement across
 New Brunswick







2022-23 Assessment Results



Participation

Exemption rates:

- ranged from 0% to 5%
- except Grade 4 English Reading (5.5%) and Grade 7 Post-Intensive French Reading (6.4%).
- increased by approximately 0.2 percentage points for most assessments
- Grade 10 Post-Intensive French Reading rate was back to normal (4.9%) after a high of 13.6% last year

Did Not Writes:

- number has been increasing
- consistent with the overall attendance issue experienced in all districts

Chronic* Absenteeism Rates by Grade and District **October - May, 2022-23**

Attendance



Grade	ASD-E	ASD-N	ASD-S	ASD-W
К	44.6%	41.6%	38.2%	39.9%
1	39.6%	40.0%	35.0%	39.1%
2	35.7%	34.6%	32.5%	36.2%
3	37.2%	36.1%	31.6%	38.4%
4	37.1%	35.6%	32.0%	37.5%
5	37.4%	33.0%	34.9%	37.4%
6	38.4%	42.2%	41.5%	30.9%
7	43.0%	44.4%	49.6%	35.1%
8	44.3%	46.1%	51.9%	39.9%
9	37.2%	51.2%	45.9%	52.0%
10	43.6%	45.4%	48.3%	53.2%
11	43.9%	42.7%	46.4%	50.4%
12	44.7%	49.6%	49.0%	50.6%

Source: EECD, Corporate Data Management & Analysis Branch

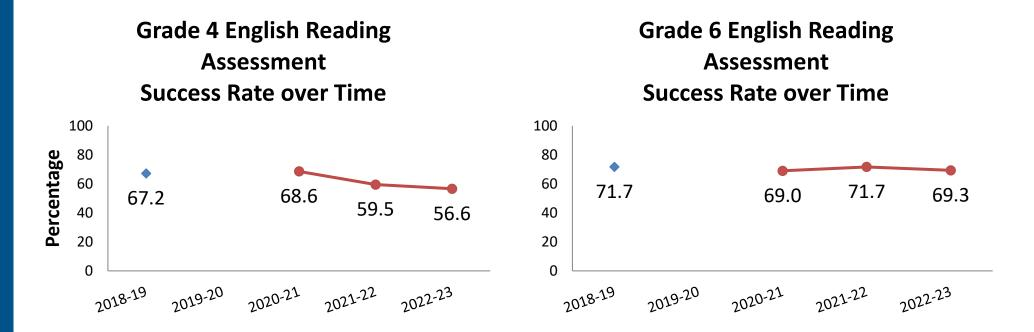
Overall Results

- Of the 8 assessments for which results can be compared, 5 improved.
- Increases:
 - Grade 10 French Reading, all 3 programs
 - Grade 4 Scientific Literacy (+ 4.4 percentage points)
 - Grade 6 Scientific Literacy (+ 8.5 percentage points)
- Decreases:
 - All 3 English reading assessments (Grades 4 6 9),
 - but less than 3 percentage points provincially



English Reading - % Success

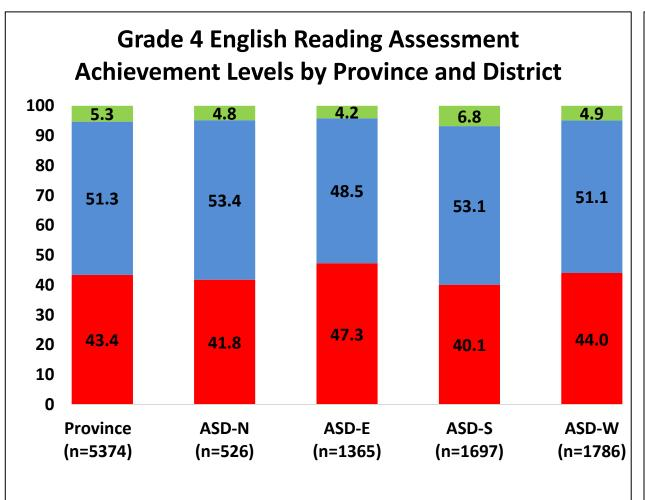
	Success Rate				
Assessment	2019-20	2020-21	2021-22	2022-23	
Grade 4	(COVID)	68.6	59.5	56.6	
Grade 6	(COVID)	69.0	71.7	69.3	



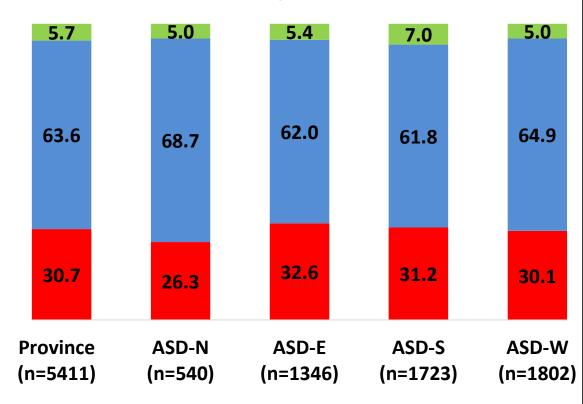


Grades 4 & 6 English Reading: % by Level and District

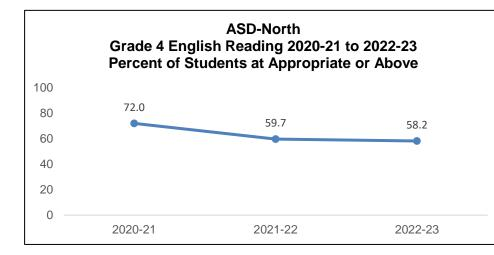
Below Appropriate Appropriate Strong

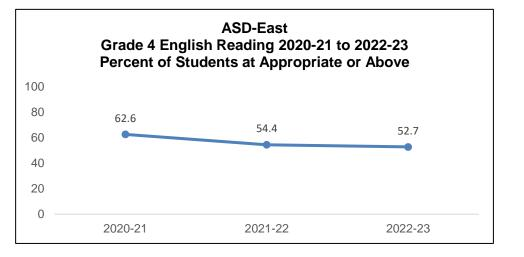


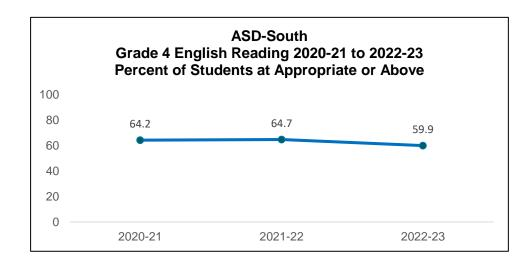
Grade 6 English Reading Assessment Achievement Levels by Province and District

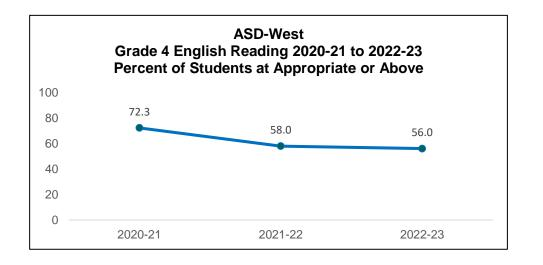


Grade 4 Reading - % Success by District

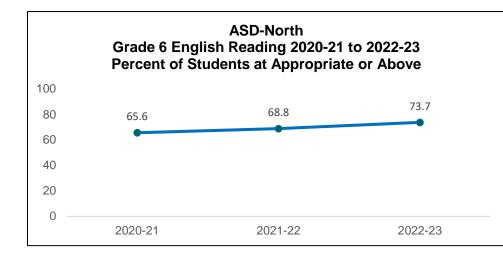


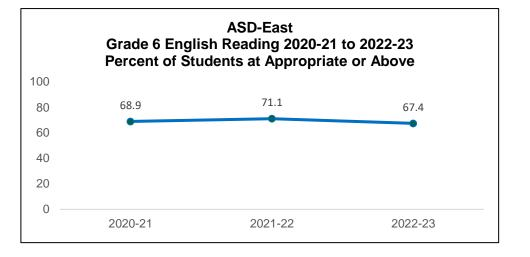


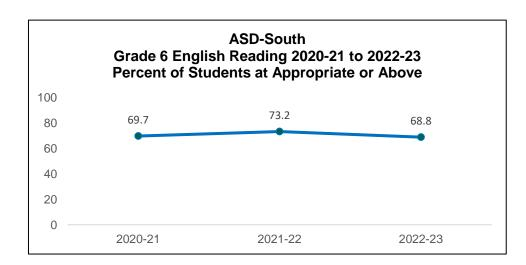


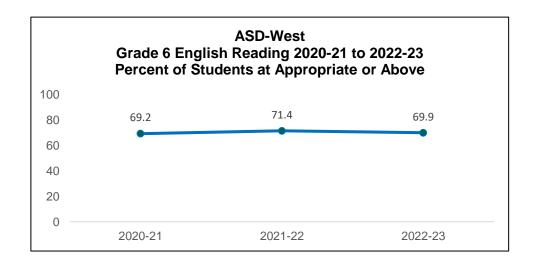


Grade 6 Reading - % Success by District





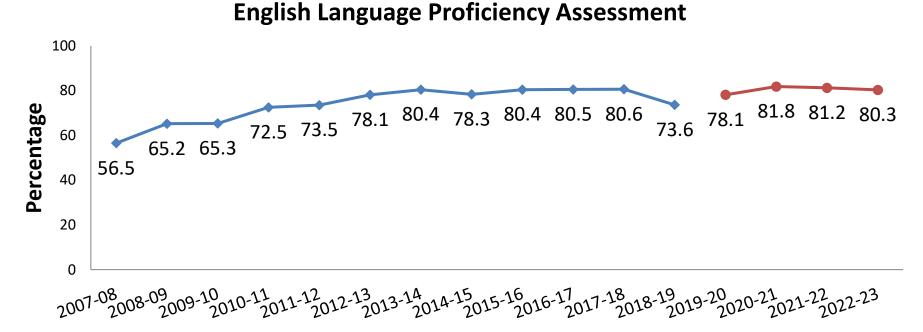




ELPA Reading - % Success

	Success Rate			
Assessment	2019-20	2020-21	2021-22	2022-23
ELPA	78.1	81.8	81.2	80.3

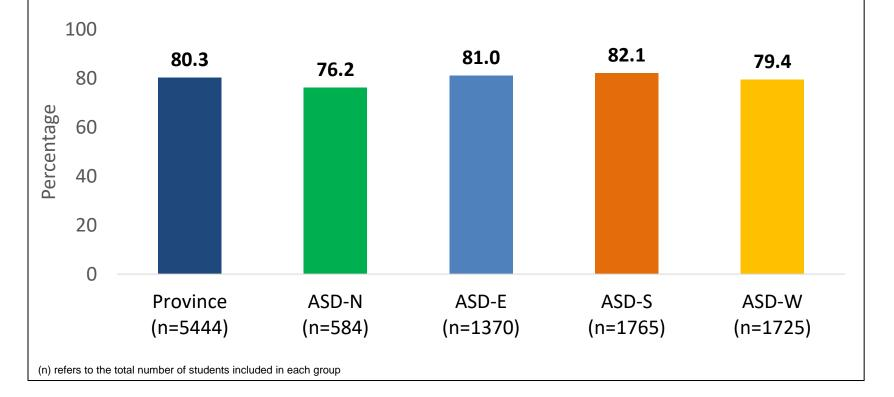
Percentage of Successful Students over Time





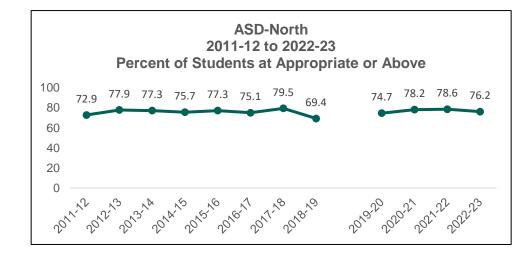
ELPA Reading - % Success by District

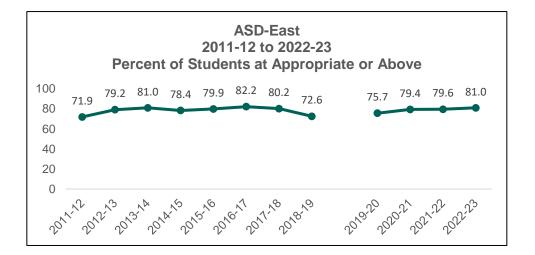
English Language Proficiency Assessment Percentage of Students at Appropriate or Higher

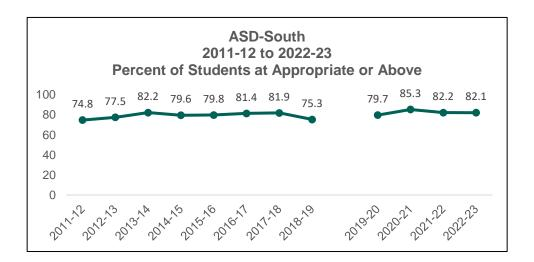


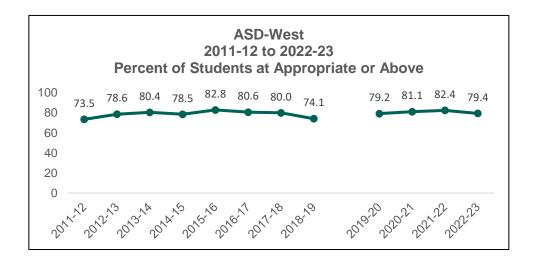


ELPA Reading - % Success by District







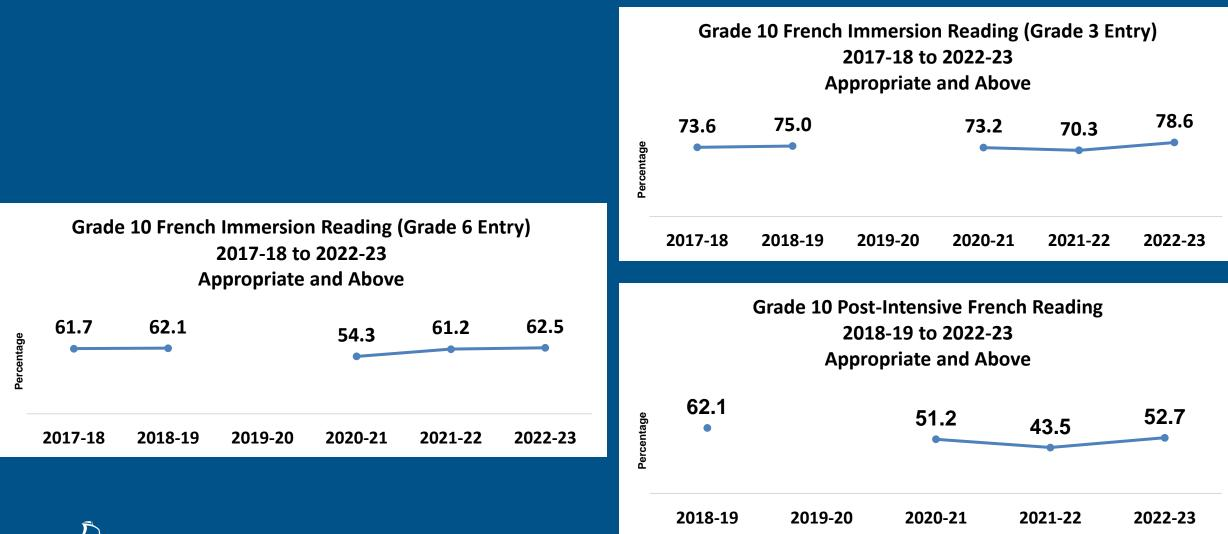


French Reading - % Success

	Success Rate			
Assessment	2019-20	2020-21	2021-22	2022-23
Grade 4 FI Reading – Grade 1 Entry	(COVID)	62.7	New Grade 5	73.4
Grade 6 FI Reading – Grade 1 Entry	(COVID)	64.0	New Grade 7	66.9
Grade 6 FI Reading – Grade 6 Entry	(COVID)	55.1	New Grade 7	57.9
Grade 6 PIF Reading	(COVID)	49.2	New Grade 7	26.9
Grade 10 FI Reading – Grade 3 Entry	(COVID)	73.2	70.3	78.6
Grade 10 FI Reading – Grade 6 Entry	(COVID)	54.3	61.2	62.5
Grade 10 PIF Reading	(COVID)	51.2	43.5	52.7



French Reading - % Success



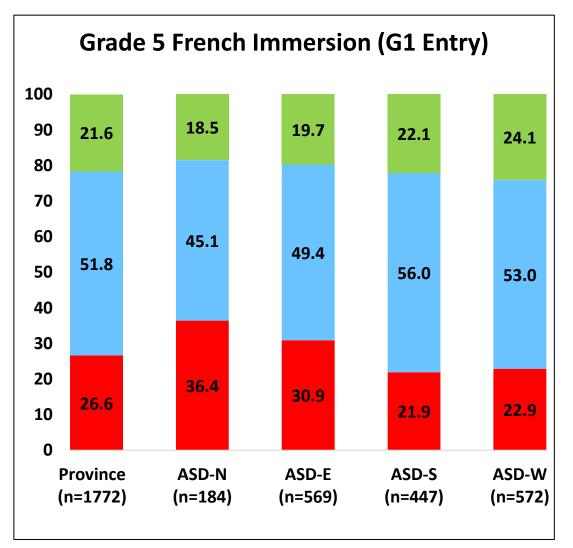


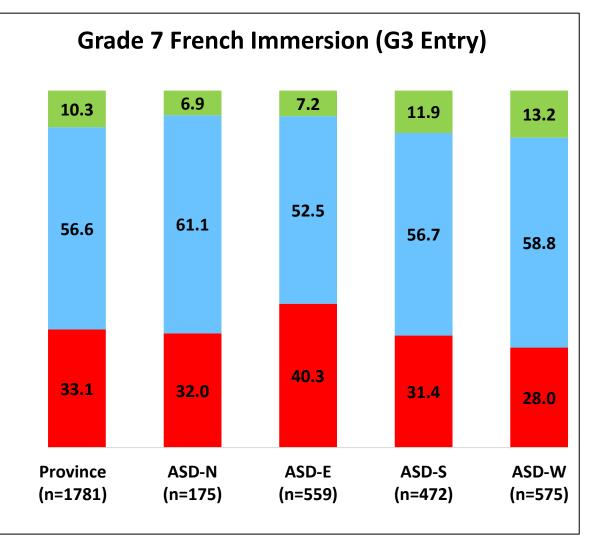
Grades 5 & 7 FSL Reading: % by Level and District

Below Appropriate

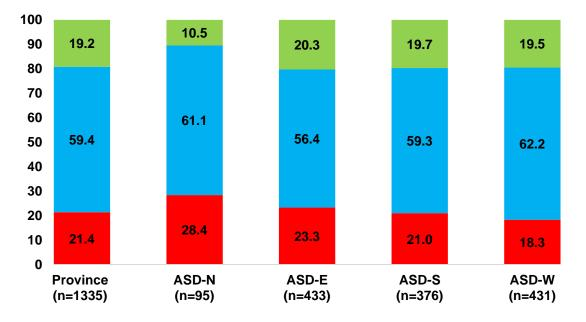
Appropriate

Strong





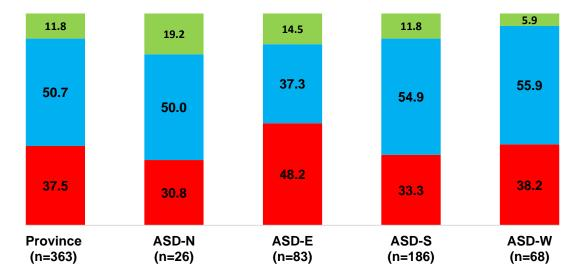
Grade 10 FSL Reading - % by Level and District



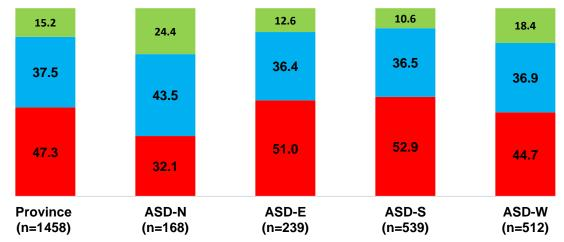
Grade 10 French Immersion - Grade 3 Entry Reading Achievement Levels by Province and District

- Below Appropriate
- Appropriate
- Strong

Grade 10 French Immersion - Grade 6 Entry Reading Achievement Levels by Province and District



Grade 10 Post-Intensive French Reading Achievement Levels by Province and District



Scientific Literacy - % Success

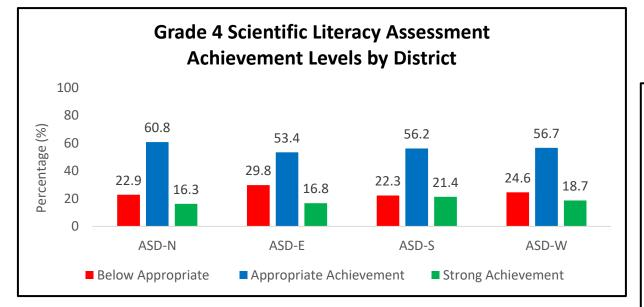
	Success Rate			
Assessment	2019-20	2020-21	2021-22	2022-23
Grade 4 Scientific Literacy	(COVID)	(COVID)	70.5	74.9
Grade 6 Scientific Literacy	(COVID)	(COVID)	64.0	72.5
Grade 8 Scientific Literacy	(COVID)	(COVID)	Field Test	67.2

Mathematics - % Success

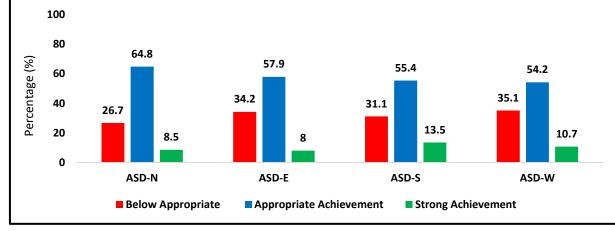
	Success Rate			
Assessment	2019-20	2020-21	2021-22	2022-23
Grade 5 Mathematics	(COVID)	(COVID)	Field Test	50.2
Grade 7 Mathematics	(COVID)	(COVID)	Field Test	43.6

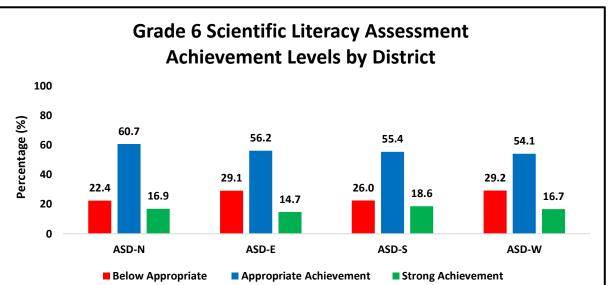


Scientific Literacy - % by Level and District

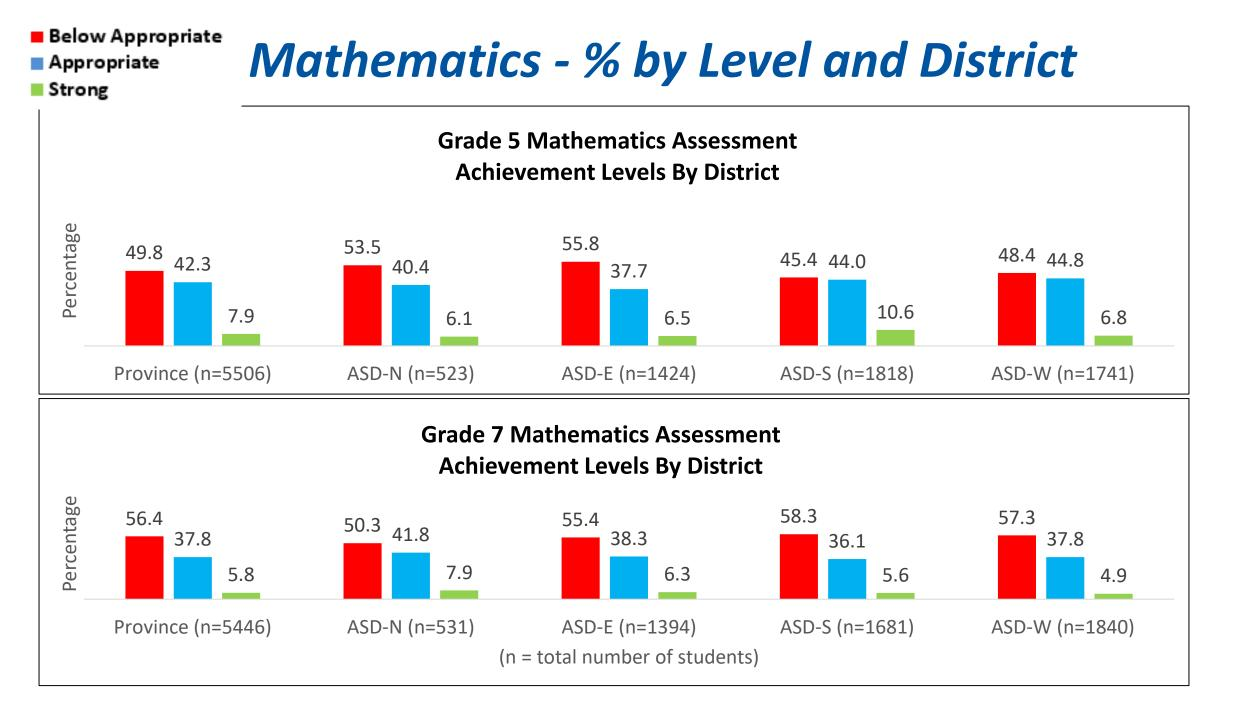


Grade 8 Scientific Literacy Assessment Achievement Levels by District





Below Appropriate
 Appropriate
 Strong

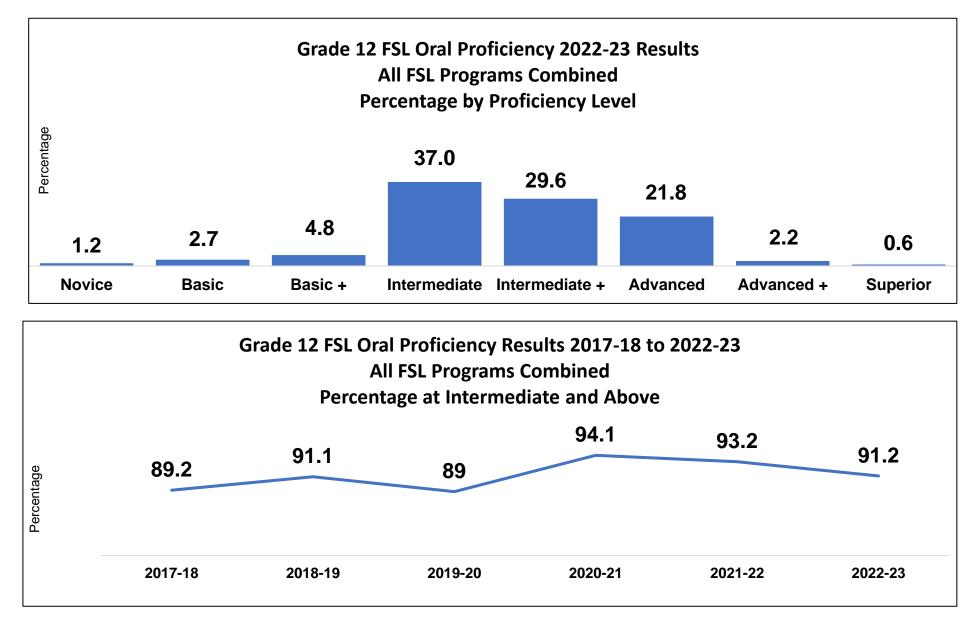


1428 students assessed

 1303 were at Intermediate or Above



Grade 12 French Oral Proficiency



Intermediate or Above attained by:

 99.2% of students taking 5 FSL courses

Percentage

 97.5% of those taking 4 or less

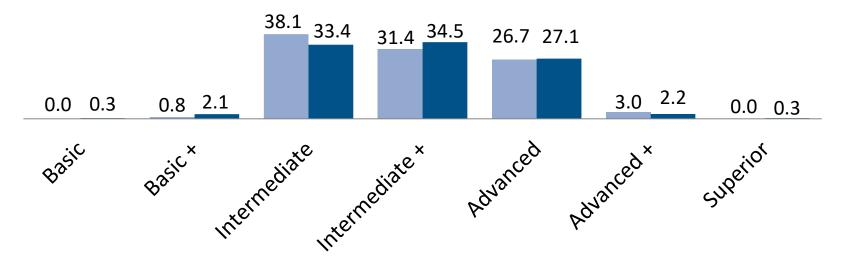


Grade 12 French Oral Proficiency by Number of Courses Taken

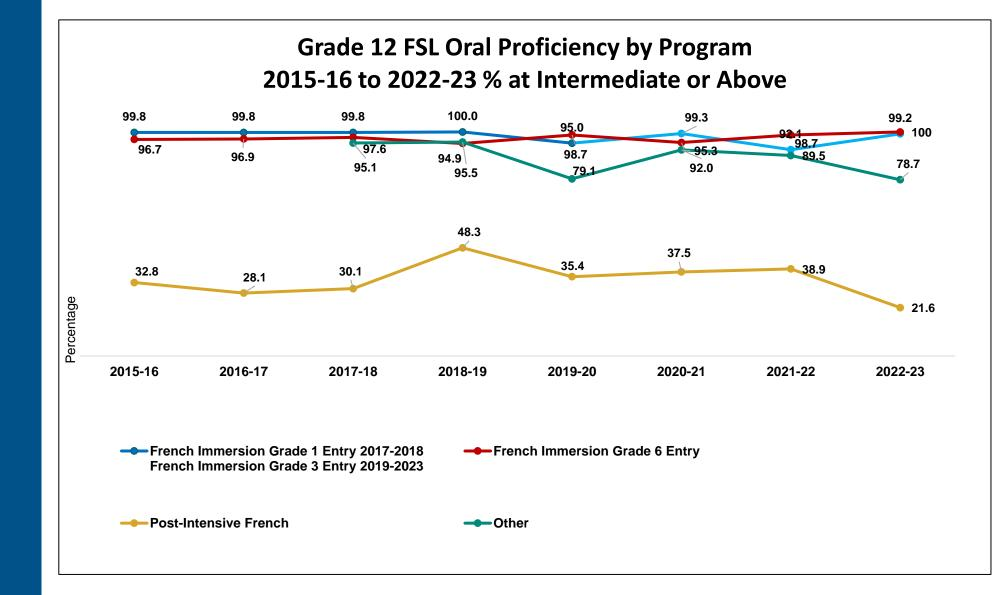
Grade 12 FSL Oral Proficiency 2022-23 Results French Immersion (Grade 3 Entry) Percentage by Proficiency Level

5 or more FSL courses

4 or less FSL courses



Grade 12 French Oral Proficiency

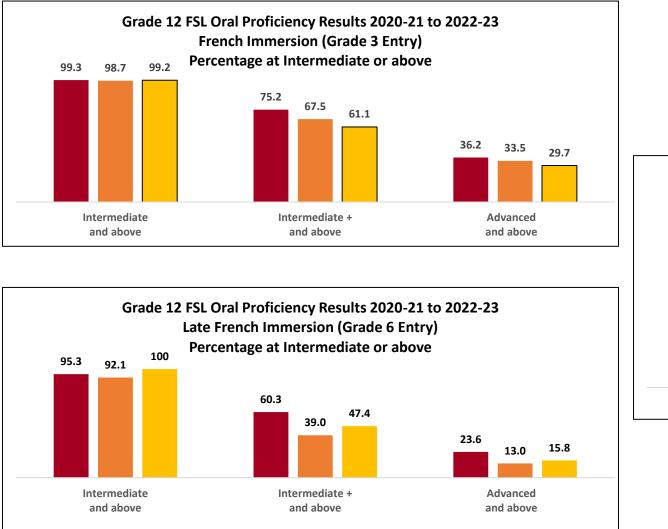


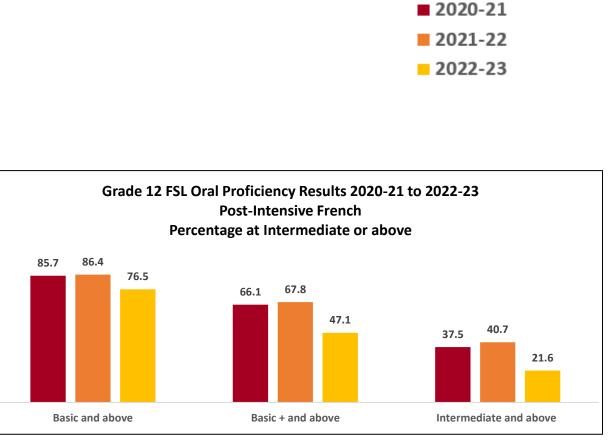


2022-23

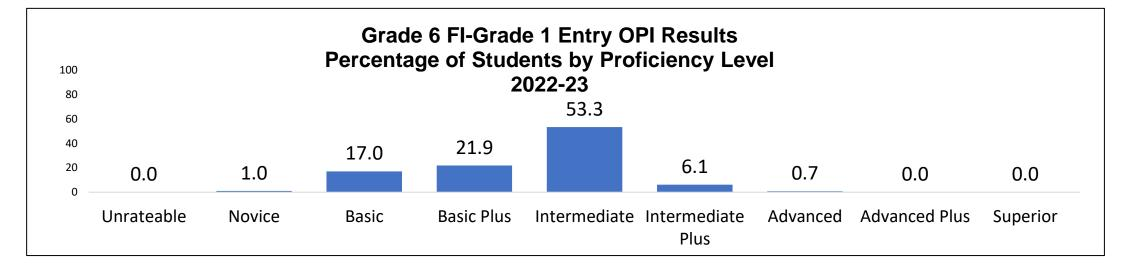
Results

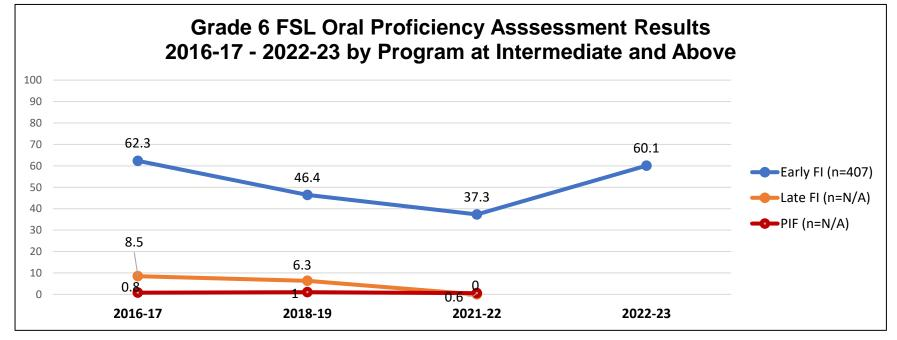
Grade 12 French Oral Proficiency



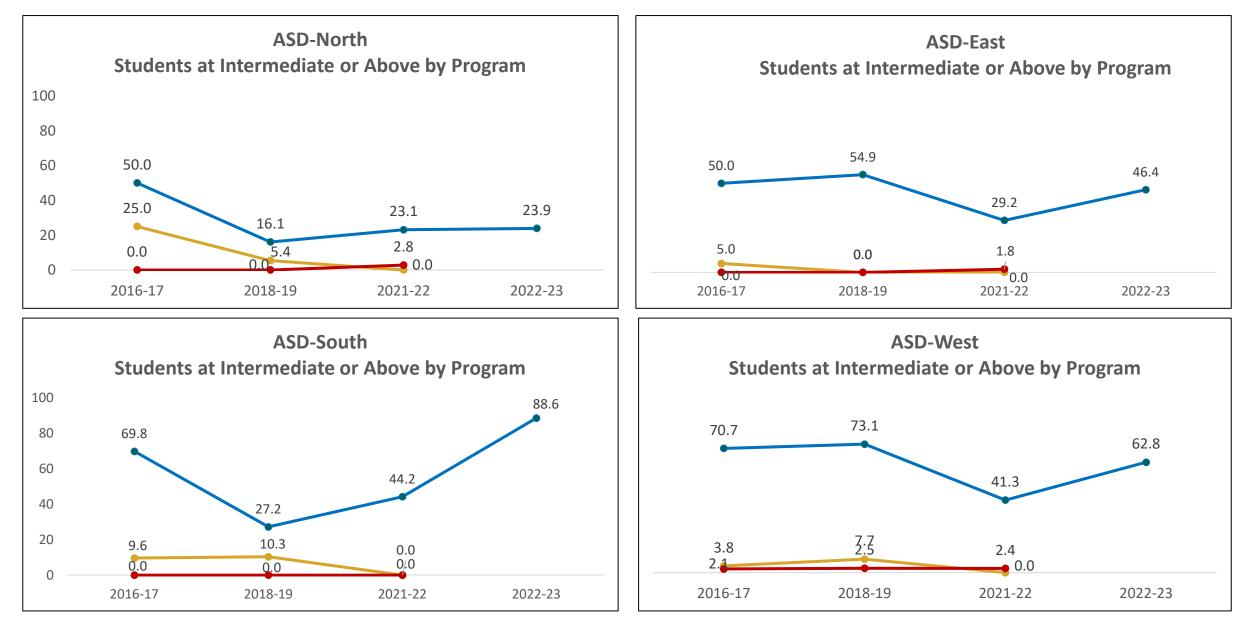


Grade 6 French Oral Proficiency









Background

- 2017-18 Discontinued counting students who missed the assessment as Below Appropriate Achievement
- 2018-19 Transition to IRT statistical analysis methodology
- 2019-20 COVID: Only ELPA and Grade 12 OPI administered; IRT transition complete
- 2020-21 COVID: English & FSL Reading and Grade 10 & 12 OPI only;

Transition to census administration began;

Transition to online assessment began with ELPA

- 2021-22 All assessments delivered online other than 10% mode study for item analysis purposes; no assessments cancelled
- 2022-23 All assessments online; all results available at student level; Early Grades Literacy Assessment pilot (EGLA)



Questions?



Assessment Results for Schools



Assessment Support Materials, Schedule & Communications



Data Analyses - Various Topics



Accommodation & Exemption Requests (PAPAE)



Early Grades Literacy Assessment



Assessment Information for Families



Oral Proficiency Interviews



Assessment Practice





Supervisor Login Credentials



Assessment Administration Live Support



PCAP & PISA Administration



Apply for Coding & Assessment Development Sessions